Study on the growth parameters of *Capoeta trutta* (Heckel, 1843) in Shour River, Iran

Taghavi Niya M.¹; Javaheri Baboli M.^{2*}; Roomiani L.³; Pazira A.⁴; Lakzaie F.⁵

Received: April 2014

Accepted: November 2014

Abstract

In this study growth characteristics of 815 tuwini (*Capoeta trutta*) in Shour River were investigated during July 2010 through June 2011. The population was composed of 62.94% females and 32.02% males. Sex ratio was 1: 1.96, with significant differences observed at 1:1 (x^2 = 150.6; df= 1; p<0.05). The age distribution of this population ranged from <1 to 6 years. The distribution of length and weight was between 95 and 300 mm. The average length, except in <1 year olds, was statistically significant between sexes and average weight in all age groups was statistically significant between sexes (p<0.05). Weight-length relationship was determined as W=0.0115L^{2.9475} (R=0.91) in males and W=0.0096L^{3.0025} (R= 0.88) in females. Von-Bertalanffy growth equation was L_t= 24.5(1-e^{-0.333(t+2.54)}) for males and L_t= 36.4 (1- e^{-0.129(t+4.02)}) for females. Growth performance index was also estimated as Φ=2.301 in males and Φ=2.223 in females.

Keywords: Capoeta trutta, Growth parameters, Shour river, Iran

2-Department of Fisheries, College of Agriculture Science and Natural Resources, Ahvaz Branch, Islamic Azad University, Ahvaz, Iran.

- 4- Department of Fisheries, College of Agricultural Science and Natural Resources, Bushehr Branch, Islamic Azad University, Bushehr, Iran.
- 5- Iranian Fisheries Science Research Institute, Agricultural Research, Education and Extension Organization, Tehran, Iran.

¹⁻Young Research and Elite Club, Ahvaz Branch, Islamic Azad University, Ahvaz, Iran.

³⁻ Department of Fisheries, College of Agriculture Science and Natural Resources, Khouzestan Science and Research Branch, Islamic Azad University, Ahvaz, Iran.

^{*}Corresponding author's email: mehranjavaheri@gmail.com

Introduction

The *C. trutta* is a cyprinid species native to the Middle East (Iran, Iraq, Syria and Turkey), encompassing much of the Iranian part of Tigiris-Euphrates basin, including most tributaries of Karoun River (Abdoli, 2000; Coad, 2008). This fish has a fusiform body, very small scales, sub-terminal mouth, 3-rows pharyngeal teeth with the formula of 2.3.4 - 4.3.2, and the most recognizable characteristic of this kind of fish is black spots scattered on its body (Abdoli, 2000).

On one hand because of its abundance and on the other hand because of its economical and recreational importance, and also the lack of information on this species due to its specific regional distribution, this species was chosen for the present research. This kind of fish is widely distributed in the south of China, north of India, Turkmenistan, Aral Sea, the Middle East and Anatolia (Alp, 2005) and has 7 species and 3 subspecies in Iran (Poria et al., 2014). Compared with other species of Cyprinidea in Western Iran, Many aspects of tuwini biology remain unstudied. Studies conducted In Shour River (South west Iran) (Javaheri et al., 2012) and in Meymeh River (Western Iran) (Patimar and Farzi, 2011) provided some information on the biology of this species. Poria et al. (2014)studied the reproductive characteristics of C. trutta in Gamasyab River, Kermanshah Province in Iran.

According to the IUCN classification, the species is listed in the

category "DD" (data deficient). Populations of this species are found in some lakes and rivers of Iraq and Turkey (Coad, 2008), where some studies have been conducted (Polat, 1987; Unlu, 1991; Gul *et al.*, 1996, Duman, 2004; Kalkan, 2008; Oymak, 2009).

Length and age-based information including estimates of growth and mortality are the most important lifehistory characteristics required to assess the status of exploited fish populations and to explore and test alternative fishery management strategies (Megrey, 1989; Charnov, 1993; Campana, 2001).

We hypothesized that the populations of this species inhabiting the Iranian tributaries differ from those of Turkey and Iraq in life history traits. The aim of this study is to determine age and growth characteristics of *C. trutta* population habiting in Shour River. This study has also been important in ensuring a sustainable *C. trutta* fisheries management of the yearly biological parameters.

Materials and methods

A total of 815 *C.trutta* were captured from July 2010 to June 2011 in Shour River. The sampling was carried out using gill-nets with various mesh sizes $(12\times12, 18\times18, 24\times24 \text{ and } 32\times32)$. The stations were located at a latitude of 320017/6 N and longitude of 490512/3 E and 320555/1N and 485904/6 E and 320543/9 N and 485911/6 E for station 1, 2 and 3, respectively (Fig. 1).

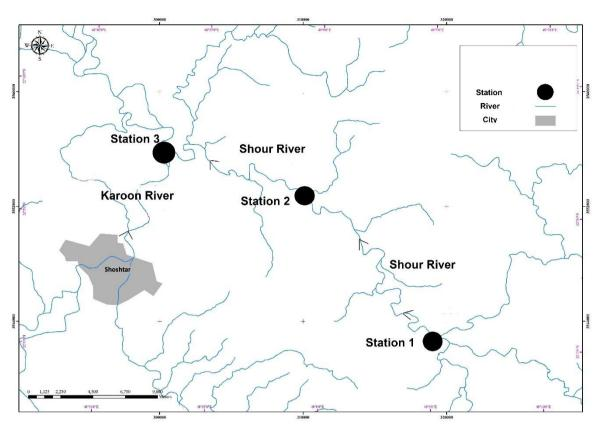


Figure1: Map of stations of studied area.

The C. trutta samples were transported to the laboratory in an ice-box and their total length (TL) and weight (TW) were measured to the nearest 1.0 mm and 0.1 g, respectively. After preparing the scales, age reading was then carried out through microscopic examination using circular patterns and annuli number on the scales (Bagenal, 1978; Barber and Walker, 1988; Biswas, 1999). For age determination, scales were taken from above the lateral line, and below the anterior part of dorsal fin. The scales were kept in 5% KOH and then 10 scales from each fish were transferred into 10% ethyl alcohol for 3 min and age determination was carried out under a binocular microscope (Bagenal and Tesch, 1978). Sexes were determined by

Examining the gonad tissue, either by eye for larger fish or with the aid of a microscope for smaller fish.

The length-weight relationship were estimated from the formula, $W=a L^b$, Where W is total body weight (g), L is the total length (mm). and a and b are coefficients of the functional regression between W and L (Biswass, 1999). To determine the pattern of growth Pauly formula was used: (Froese and Bionhal, 2000).

$$T = \left(\frac{SdlnL}{SdlnW} \times \frac{:b-3:}{\sqrt{1}-r^2} \times \sqrt{n-2}\right)$$

Absolute growth rates were calculated with the formulae given by (Ricker, 1979).

Absolute growth rate = $(y^2 - y^1)/(t^2 - t^1)$

Where y1 and y2 are the respective fish sizes and fish lengths at the time t1 and t2.

The relative growth was determined by the following formula (Biswass, 1999):

$$G = \frac{(LnW2 - LnW1)}{T2 - T1}$$

Where W_2 and W_1 are the mean weight in grams at age t^2 and t^1 , respectively, and t^2 and t^1 are the ages of the specimens.

The Von Bertalanffy growth equation for males and females were as follows:

Lt = L ∞ (1-exp {-K [t-t0]}) where L ∞ is the average asymptotic total length, K coefficient. the growth which determines how fast the fish approaches $L\infty$, and t0 the hypothetical age for L (t) =0 mm. Growth was examined as a ratio weight. of length and Growth performance index (Phi-prime index) was computed from the equation $\Phi=2$ log L ∞ +log K (Sparre and Venema, 1992).

Student's t-test was applied to determine the significance of differences between the isometric growth (b= 3) and the estimated b-value of the equation. Statistically significant differences between sexual and age group were tested with Student's t-test. Analysis of variance (ANOVA) was run for all the collected data for fish samples using SPSS (ver.16) computer programs.

Results

Age and length composition

Length and weight frequencies and age distribution of *C.trutta* were observed in the present study (Fig. 2). Age distributions of *C.trutta* species are shown in Fig. 3, although age ranged from 0 to 6 years, 2 and 3 year classes were dominant; the numbers of other year classes were rather low. Fish length in the samples ranged from 95 to 295 mm.

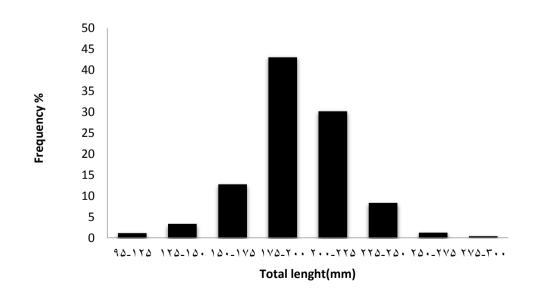


Figure 2: Length frequency distribution of Capoeta trutta.

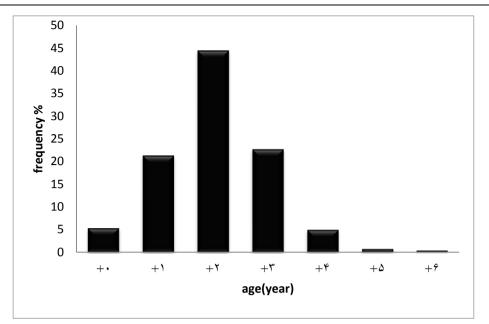


Figure 3: Age distribution of Shour River Capoeta trutta.

Growth in length and age-length relationship

The mean length (mm) and yearly increase in length and standard deviation are given in Table 1 and the mean weight and yearly weight increase are given in Table 2. Age-length curves in both sexes are also given in Figs. 4 and 5. Agelength relationship of the species was calculated as Lt=24.5(1-exp {-0.333[t+2.54]}), Lt=36.4 (1-exp {-0.129[t+4.02]}) for males and females (Table 3).

 Table1: The length and yearly length increase in both sexes of Capoeta trutta (SD: standard deviation, AGRL: Absolute growth rate in length).

Age	Average male TL(mm)± SD	Average female TL(mm)± SD	AGRL in female	AGRL in male
<1	148.06±17.14 ª	150±15 ^a		
1	174.27±13.41 ^b	180± 11.93 °	30	26.21
2	193.25±14.36 ^d	199±13.68 ^e	19	18.98
3	$205.84{\pm}15.08^{\rmf}$	216.45±16.02 g	17.45	12.59
4	217.5 ± 16.20^{i}	232.7 ± 13.88^{j}	16.25	11.66
5	-	251.66±15.88	18.96	-
6	236	278±14.84	26.34	

Data with different letters are significantly different (p < 0.05)

Growth in weight and length-weight relationship

The weight of males and females samples ranged 21 from 122 and 32 from 266 g, respectively. Females were heavier and larger than males in all age groups. Table 2 shows the maximum annual increase between the ages <1 and 1 year in males, and between 5 and 6 years in females.

	standard deviat	ion, AGRW: Absolute	growth rate	in weight).
Age	Average male TW(g) ± SD	Average female TW(g) ± SD	AGRW in female	AGRW in male
<1	35.15±9 ^a	39±19.89 ^a		
1	53.51±12.99°	59.46±12.41 ^b	36.18	46.20
2	68.52±15.07 ^e	$78.20{\pm}16.06^{\rm f}$	15.01	47.18
3	86.01±17.97 ^g	90.36 ± 20.62^{h}	49.17	12.16
4	$98.62{\pm}17.78^{i}$	120.6 ± 21.79^{j}	12.61	24.30
5	-	148.4 ±23.15	-	8.27
6	122	227.5±54.44	-	7.91

Table 2: The weight and yearly weight increase in both sexes of Capoeta trutta (SD:
standard deviation, AGRW: Absolute growth rate in weight).

The small Latin letters show that there are significant differences at p < 0.05.

Table 3: Von Bertalanffy growth parameters (L_{∞} , K and t0)						
and performance index (ø)' for <i>Capoeta trutta</i> .						
T ()	T Z (-1)	(0)				

	L∞ (cm)	K (yr ⁻¹⁾	t0 (yr)	ø'	sex
-	36.4	0.129	-4.02	2.233	Female
	24.5	0.333	-2.54	2.301	male

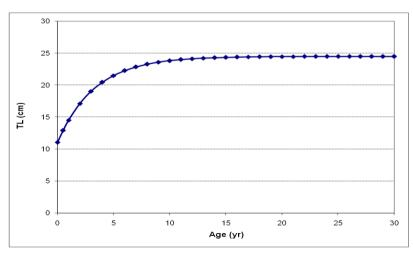


Figure 4: Von Bertalanffy growth curves in male of Shour River Capoeta trutta.

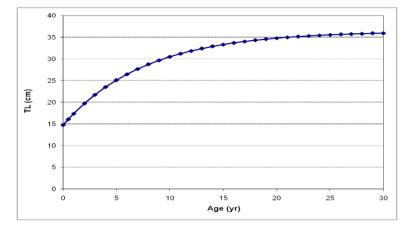


Figure 5: Von Bertalanffy growth curves in female of Shour River Capoeta trutta.

Length-weight relationship was and $W=0.0096L^{3.0025}$ in females (Figs. calculated as $W=0.0115L^{2.9475}$ in males 6,7).

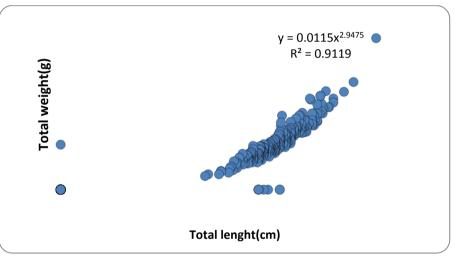


Figure 6: Length-weight relation in Female of Shour River Capoeta trutta.

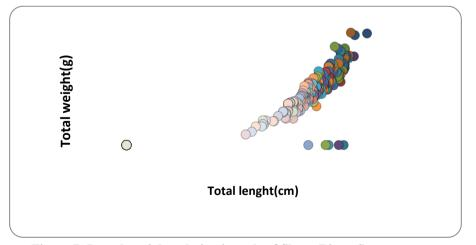


Figure 7: Length-weight relation in male of Shour River Capoeta trutta.

Relative growth rate (RGR)

As seen in Fig. 8, the relative growth rate decreases in older fish and maximum RGR was observed in 1 year olds.

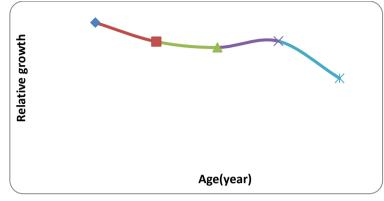


Figure 8: Relative growth of Shour River Capoeta trutta.

Discussion

Age composition of C. trutta in the present study was determined as <1-6 years. The age composition was determined by several studies; Unlu (1991) 1-6, Polat (1987) 1-7, Gül et al. (1996) 1-6 and Kalkan (2008) 0-7. As it can be seen in Fig. 3, individuals at the age of two years were dominant in the population and numbers of fish reduced in all the other age classes. These results are in agreement with those of Kockman et al. (2002), Unlu (1991), while they disagree with the findings of Kalkan (2008). The differences among the age distribution values may be related to the kind of nets or mesh-size of the nets or may be explained as an adaptive response to the different ecological conditions of the study areas.

In all ages, except in the <1 year olds, the females were longer than males and mean length between females and males in all age groups, except in the <1 year

significant olds. were statistically (*p*<0.05). The maximum absolute growth rate in length observed in 1 year olds in both sexes was similar to that reported by Kalkan (2008) in Karayaka Dam Lake in Turkey. The mean weight between females and males in all age groups were statistically significant (p < 0.05) and females were heavier than males in all age groups. The maximum absolute growth rate in weight in males was in the <1 year olds, and in females in the 6 year olds, but Kalkan (2008) reported the maximum absolute growth rate in weight in 4 year olds in both sexes. The differences among the studies could be due to the variations of sampling methods, sampling time and the number of specimens in the area of study (Aydin and Karadurmus, 2013). The maximum increase in relative length and maximum yearly growth increase was between the age groups <1 and 1. These findings are similar to those of Kalkan (2008). Growth parameters

showed differences in terms of species, population and age groups.

In the present study, the exponent (b) in the length-weight relationship was b=2.9475 for females and b=3.0025 for males, that T test indicated that the pattern growth of C.trutta was isometric in both sexes. The exponent (b) values of the C. trutta population are given in Table 4, in comparison with (b) values estimated in the present study. The exponent (b) in this table ranged from 2.68 to 3.24 and our results are between the same range. The variation in the exponents (b) may have resulted from the different stages in the ontogenetic development and differences in ecologic factors, nutrition level, age, maturity, sex and species. The value of $L\infty$ in females was higher than that in males.

Sex ratio of a certain population is one of the most important parameters for population ecological studies. In this study sex ratio was 1: 1.96 that was in accordance with results of Sen *et al.* (2008) but different with results obtained by Kalkan (2008). In general, the sex ratio of reproductive-aged fishes is known to vary with the age and size at which fish begin to participate in breeding, resistance to physical environmental stress in each sex, water temperature and/or pH during the sex determination period, population density, and other factors (Cao *et al.*, 2009).

Kalkan (2008) noted a similar situation (Table 4) which might be due to differences in their growth rates. The theoretical maximal length values were close to the size of the largest fish examined. Growth coefficient values (K = 0.333 per year for males and 0.129 per year for females) indicated relatively low attainment of maximal size. These parameters are not similar to those reported by Kalkan (2008) (Table 4). The differences in parameters may have from differences resulted in the ecological conditions, such as water temperature and food abundance. As seen in Table 4 phi-prime index obtained in the present study agreed with those reported by previous authors as being 2.33 and 2.28 in males and females, respectively. Ecological differences can be effective on growth parameters that in turn affect phi-prime index (Emre et al., 2010).

from unterent regions in world.									
Reference	Species	Age (yr)	Ó	a	В	t0 (yr ⁻¹)	K (yr ⁻¹)	L∞ (cm)	Sex
Kalkan (2008)	C.trutta	1-7	2.67	0.0115	3.032	-2.41	0.0571	89.5	Female
		0-7	2.54	0.0116	2.932	-2.65	0.0604	76.4	male
Abdoli <i>et al.</i> (2008)	C.c.capoeta	0-3	2.39	-	3.052	0.742	0.472	23	Female
(2000)		0-3	2.18		3.050	-1	0.462	19	male
Ahmet <i>et al</i> . (2005)	C.c.angora	1-10	2.59	0.0242	2.8067	-0.598	0.101	62.25	Female
(/		1-7	2.47	0.0348	2.6811	-0.761	0.133	47.25	male
Demirci and Ozdilek (2010)	C.capoeta	0-4	2.51	0.005	3.24	-0.92	0.44	27.3	Female +
Korkmaz <i>et al.</i> (1999)	C.c.umbla	0-5	2.40	-	3.039	-0.536	0.163	44.33	male Female
(1777)		0-5	2.47		2.99	-0.562	0.166	42.55	male
Turkman <i>et al</i> .	C.c.umbla	1-12	2.47	0.0139	2.93	-0.83	0.146	45.7	Female
(2002)									
		1-10	2.39	0.0117	2.99	-0.98	0.139	42.3	male
Present study	C.trutta	0-6	2.233	0.0132	3.0025	-4.02	0.129	36.4	Female
		0-5	2.28	0.0108	2.9	-2.54	0.333	24.5	male

Table 4: Some parameters age, growth, lengt	th-weight relationships of the different <i>Capoeta</i> species
from different regions in world.	

References

- **Abdoli, A., 2000**. The inland water fishes of Iran. Iranian Museum of Nature and Wildlife, Tehran. pp. 10-40.
- Abdoli, A., Rasooli, P. and Mostafavi,
 H., 2008. Length- weight relationships of *Capoeta capoeta capoeta* (Gueldenstaedt, 1772) in the Gorganrood River, South Caspian Basin. *Journal of Applied Ichthyology*, 24, 96-98.
- Ahmet Alp, A., Kara, C., Buyukcapar, H.M. and Bulbul, O., 2005. Age, growth and condition of *Capoeta capoeta angorae* (Hanko,1924) from the upper water systems of

the Cyhan River, Turkey. *Turkish Journal of Veterinary and Animal Sciences*, 29, 665-676.

- Aydin, M. and Karadurmus, U., 2013. An investigation on age, growth and biological characteristics of red mullet (*Mullus barbatus ponticus*, Essipov, 1927) in the Eastern Black Sea. Iranian Journal of Fisheries Sciences, 12(2), 227-288.
- Bagenal, T. 1978. Methods for assessment of fish production in fresh water, 3rd edn. Oxford: Blackwell Scientific Publications. pp. 101-136.

- Bagenal, T.B. and Tesch, F.W., 1978. Age and growth in methods for assessment of fish production in freshwaters. IBP hand book 3.Blackwell Science Publication Oxford: pp. 101-136.
- Barber, W.E. and Walker, R.J., 1988. Circuli spacing and annulus formation: is there more than meets the eye? The case sockeye salmon, *Oncorhynchus nerka*. *Journal of Fish Biology*, 32, 237-245.
- Biswass, S.P., 1999. Manual of methods in fish biology. South Asia. Publishers VT.TD, New Delhi, 195P.
- Campana, S.E., 2001. Accuracy, precision and quality control in age determination, including a review of the use and abuse of age validation methods. *Journal of Fish Biology*, 59, 197–242.
- Canbolat, A.F., Yerli. S.V. and М., 1999. Caliskan, The of investigation growth parameters of Capoeta capoeta capoeta (Guldenstant, 1773) in Cildir Lake (Ardahan, Kars). Turkish Journal of Zoology, 23, 225-232.
- Cao, L., Song, B., Zha, J., Yang, Ch., Gong, X., Jianbin, L. and Wang, W., 2009. Age composition, growth, and reproductive biology of yellow catfish (*Peltobagrus fulvidraco*, Bagridae) in Ce Lake of Hubei Province, Central China. *Journal of Environment Biology Fish*, 86, 75–88.

- Charnov, E.L., 1993. Life history invariants: Some explorations of symmetry in evolutionary ecology. Oxford: Oxford University Press. 128P.
- Coad, B., 2008. The fresh water fishes of Iran. Received from personal website, www.Briancoad.com.
- Demirci, S. and Ozdilek, S.Y., 2010. Some population parameters of *Capoeta capoeta* in River ASI (Hatay- Turkey). Journal of Animal and Veterinary Advances, 9(3), 452-454.
- Duman, E., 2004. Reproductive biology of *Capoeta trutta* (Heckel, 1843) living in Keban Dam Lake. Fisheries Faculty Firat University. *Journal of Sciences and Engineering*, 16, 145-150.
- Emer, Y., Balik, I., Sumer, C., Oskay, D.A. and Yesilcimen, H.O., 2010. Age, growth, length-weight relationship and reproduction of the striped seabream (Lithognathus mormyrus L., 1758) (Sparidae) in the Beymelek Lagoon (Antalya, Turkey). Turkish Journal Zoology, 34, 93-100
- Froes, R. and Bionhlan, C., 2000. Empirical relationships to estimate asymptotic length, length at first maturity and length at maximum yield per recruit in fishes, with a simple method to evaluate length frequency data. *Journal of Fish Biology*, 56, 758-773.
- Gul, A., Yilmaz, M. and Solak, K., 1996. The growth characteristics of *Capoeta trutta* (Heckel, 1843)

living in the Euphrates river, *Turkey. Turkish Journal of Zoology*, 20, 177-185.

- Javaheri Baboli, M., Taghavi Niya, M. and Pazira, A., 2012. Lengthweight relationship and condition factor of *Copoetta trutta* in Shour River downstream. *Advanced in Environmental Biology*, 6(5), 1731-1734.
- Kalkan, E., 2008. Growth and reproduction properties of *Capoeta trutta* (Heckel, 1843) in Karakaya Dam Lake. *Turkish Journal of Zoology*, 32, 1-10.
- Kocaman, E., Yanik, T. and Gunes, M., 2002. Some population parameters of *Capoeta capoeta umbla* (Heckel, 1843), living in Tuzla Stream of Karasu River. *Atatürk üniversitesi ziraat fakültesi dergisi*, 33(3), 309-312.
- Korkmaz, A.S. and Atay, D., 1999. Growth and reproduction properties of *Capoeta trutta* (Heckel, 1843). International conference of biology, Adana. pp. 476-485.
- Megrey, B.A., 1989. Review and comparison of the age-structured stock assessment models from the theoretical and applied points of view. *American Fisheries Society Symposium*, 6, 8–48.
- Oymak, S.A., Davut, M. and Unle, E., 2009. Reproductive biology and histological changes in the gonads of barb, *Capoeta trutta* (Heckel, 1843) in Ataturk dam lake, Turkey. *Journal of Fisheries and Aquatic Science*, 23 (2), 1-11.

- Patimar, R. and Farzi, S., 2011. Life history and other biological traits of the trout barb *Capoeta trutta* in the River Meymeh (Western Iran). *Folia Zoologica*, 60(2), 153-158.
- Polat, N., 1987. Age determination of *Capoeta trutta* (Heckel, 1843) in Keban Dam Lake. *Turkish Journal* of Zoology, 11(3), 155-160.
- Poria, M., Abdoli, A., Kazemian, M., Nouri, F., Ghanbari, K. and **2014**. Ejraei, F., Study of reproductive characteristics of Capoeta trutta in Gamasyab River, Kermanshah Province, Iran. International of Journal Biosciences. 4(2), 39-46.
- Ricker, W.E., 1979. Growth rates and models. *Fish Physiology*, 3, 677-743.
- Sen, F., Elp, M. and Kankaya, E., 2008. Growth and reproduction properties of *Capoeta capoeta* (Guldenstaedt, 1772) in Zernek dam Lake, Van, Turkey. *Journal* of Animal and Veterinary Advances, 7(10), 1267-1272.
- Sparre, W. and Venema, S.C., 1998. Introduction to tropical fish stock assessment. FAO Fisheries Techincal. pp. 63-53.
- Turkman, M., Erdogan, O., Yildirim,
 A. and Akyurt, I., 2002.
 Reproduction tactics, age and growth of *Capoeta capoeta* umbla (Heckle, 1843) from the Askale region of the Karasu River Turkey. *Journal of Fisheries Research*, 54, 317–328.
- Unlu, E., 1991. A study on the biological characteristics of

Capoeta trutta (Heckel, 1843) living in the Tigris river, Turkey. Turkish Journal of Zoology, 15, 22-38.